

# SERVICE – SALES TREND



## Update Context

1.View

- 2. Rolling 60 Days Service Hours.
- 3. Rolling 12 Month Service Hours.
- 4. Rolling 60 Days Job Cards.
- 5. Rolling 12 Month Job Cards.
- 6.Turn Over Split.

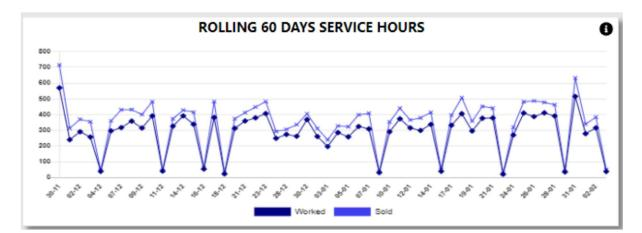
#### 1. View.

Displays hours and job cards trends.



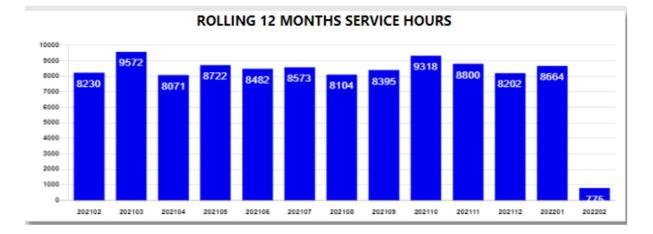
### 2. Rolling 60 days Service hours.

The system will calculate the hours worked and sold for the previous 60 days.



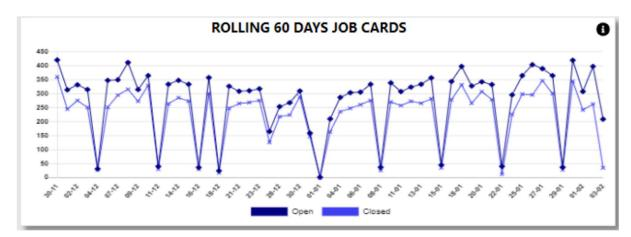
#### 3. Rolling 12 Month Service hours.

The system will calculate the hours sold for the previous 12 Months.



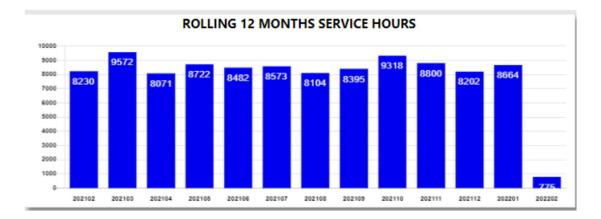
#### 4. Rolling 60 days Job cards.

The system will calculate the job cards opened and closed for the previous 60 days.

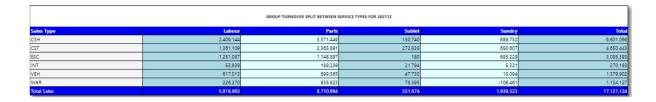


#### 5. Rolling 12 Month Service hours.

The system will calculate the job cards closed for the previous 12 Months.



#### 6. Sales between service types.



#### Colom's.

- Sales Type  $\rightarrow$  Job Type.
- Labour  $\rightarrow$  Labour Sales.
- Parts  $\rightarrow$  Parts Sales.
- Sublet  $\rightarrow$  Sublet Sales.
- Sundry  $\rightarrow$  Sundry Sales.
- Total  $\rightarrow$  Total Sales.